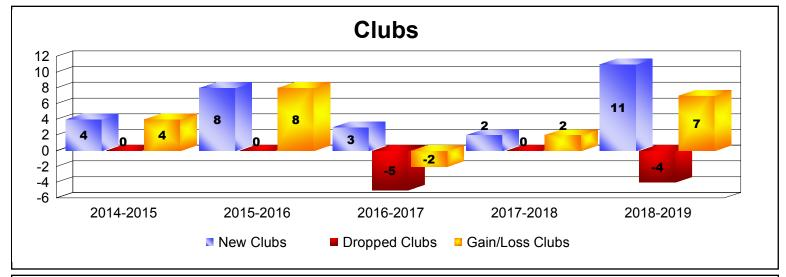
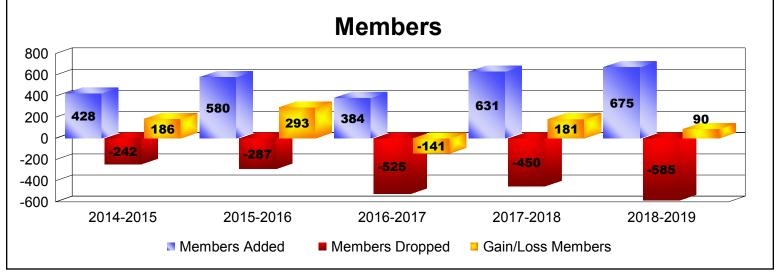
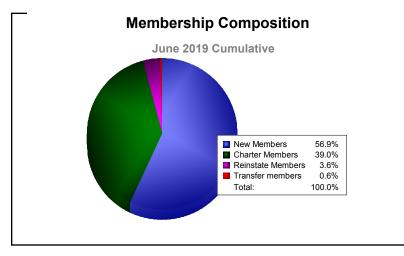
District 317 C

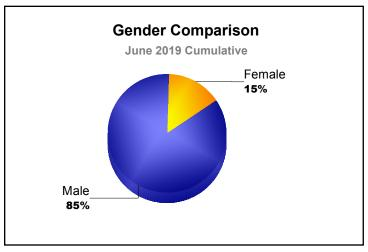
As of June 2019 Cumulative

Year	New Clubs	Dropped Clubs	Gain/ Loss Clubs	New Members	Charter Members	Reinstate Members	Transfer Members	Total Member Added	Total Members Dropped	Gain/ Loss Members
2014-2015	4	0	4	265	146	14	3	428	-242	186
2015-2016	8	0	8	298	271	10	1	580	-287	293
2016-2017	3	-5	-2	304	65	9	6	384	-525	-141
2017-2018	2	0	2	540	68	20	3	631	-450	181
2018-2019	11	-4	7	384	263	24	4	675	-585	90
Average	6	-2	4	358	163	15	3	540	-418	122









MBR0065 Page 1 of 1 10/3/2019 3:09:57PM